Biomedical data sharing to enable Learning Health Systems

Jonathan C. Silverstein, MD, MS, FACS, FACMI
Chief Research Informatics Officer,
Health Sciences and Institute of Precision Medicine
Visiting Professor, Department of Biomedical Informatics
Affiliate Scholar, Pitt Cyber
University of Pittsburgh

U.S. healthcare challenges in a slide?

- People are dying of preventable causes.
- Cost is out of control.
- Quality can't be measured.
- Variability is local and widespread.
- New technology is exponentiating.
- Decision-making is maximally distributed.
- Data is not available routinely for learning.



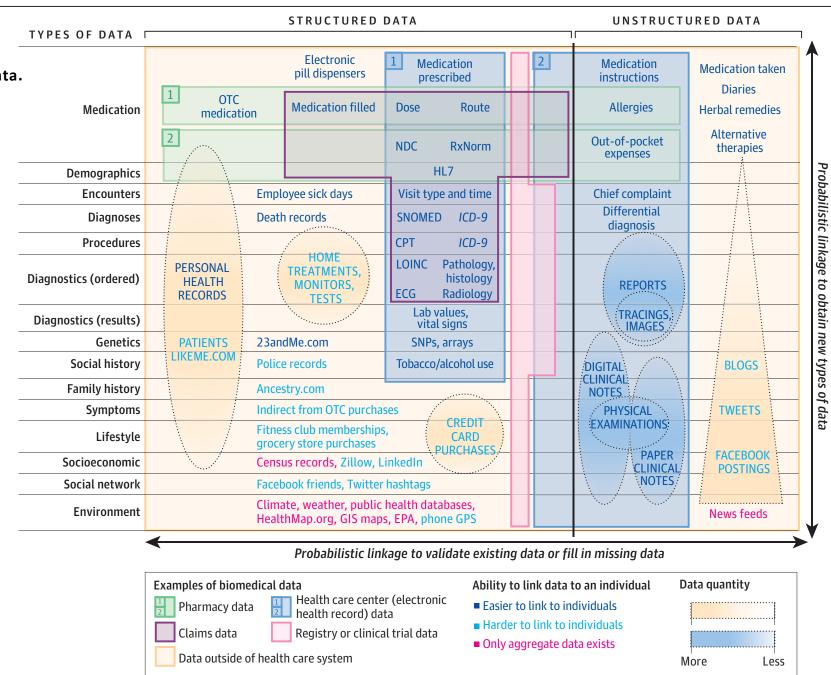
Figure. The Tapestry of Potentially High-Value Information Sources That May be Linked to an Individual for Use in Health Care

Weber GM, Mandl KD, Kohane IS.

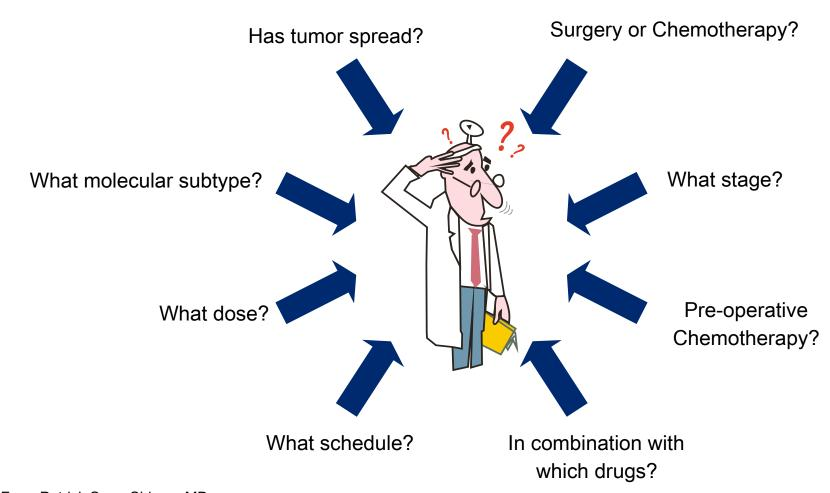
Finding the Missing Link for Big Biomedical Data.

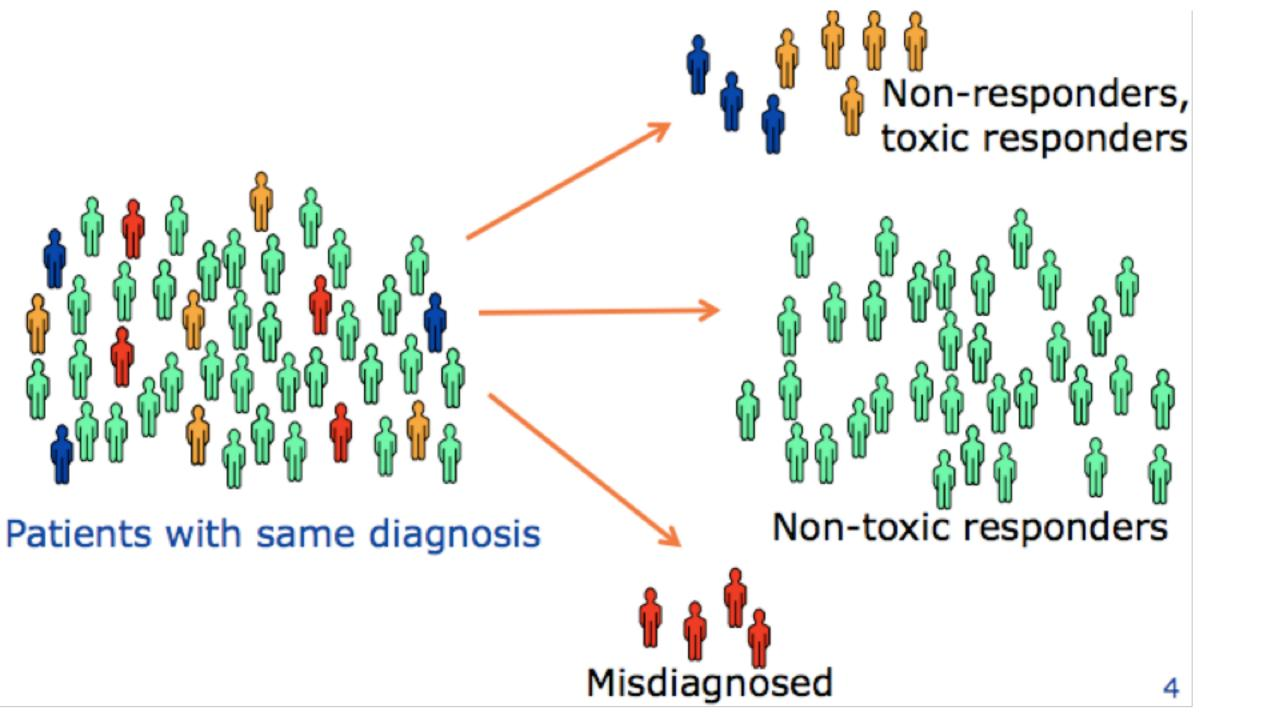
JAMA. 2014 Jun 25;311(24):2479-2480.

PMID: 24854141




Provider, Patient & Payor Faced With Bewildering Choices: The Current Practice of "Qualitative" Medicine






NOAA.gov

https://celebrating200years.noaa.gov/magazine/tct/accuracy_vs_precision.html



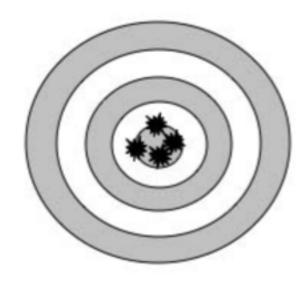
Not Accurate Not Precise



Accurate Not Precise



Not Accurate Precise



Accurate Precise

Good BM, Ainscough BJ, McMichael JF, Su AI, Griffith OL.

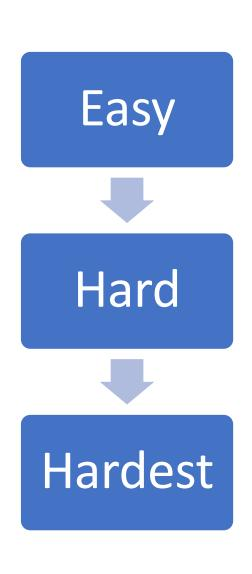
Organizing knowledge to enable personalization

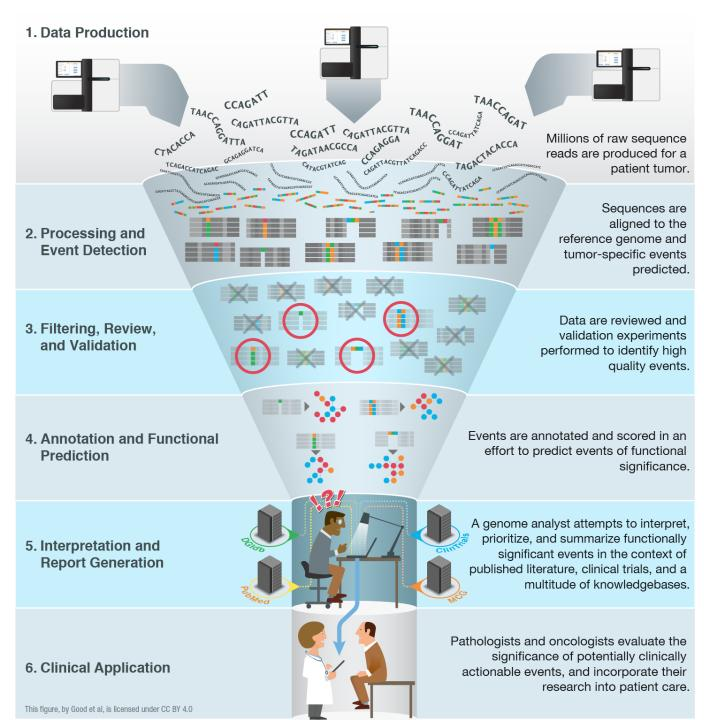
of medicine in cancer.

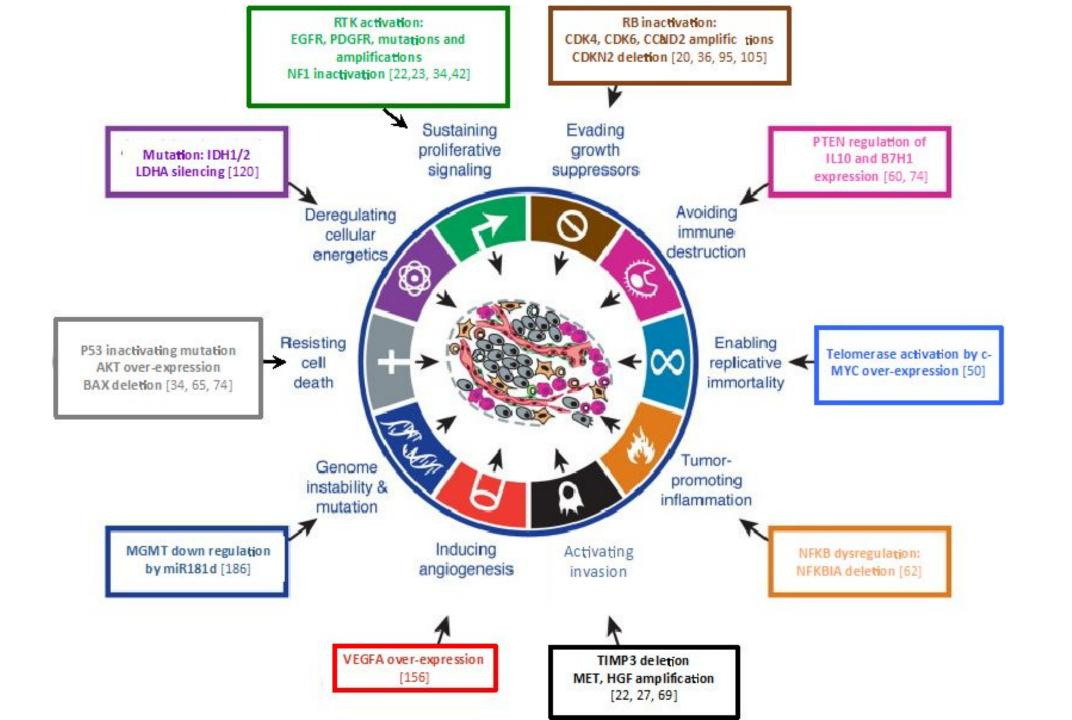
Genome Biol. 2014

Aug 27;15(8):438.

PMCID: PMC4281950







The Promise of Personalized Medicine

- Accelerate drug development, biomarker discovery, and guide diagnosis, treatment, and prevention
- Detect disease at an earlier stage, when it is easier to treat effectively
- Shift practice from reaction to prevention
- Reduce the overall cost of healthcare

(credit Rebecca Crowley Jacobson, VP, UPMC Enterprises)

ABOUT CANCER CANCER TYPES RESEARCH GRANTS & TRAINING NEWS & EVENTS ABOUT NCI search Q

Home > News & Events > Press Releases > 2018

ж 🖶 🖾 f 🔰 G+ 🤋

PRESS RELEASES

NCI Press Release

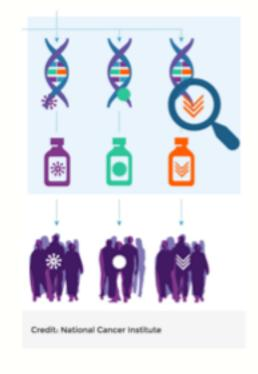
NCI-MATCH precision medicine clinical trial releases new findings, strengthens path forward for targeted cancer therapies

Posted: June 4, 2018 Contact: NCI Press Office 240-760-6600

The National Cancer Institute's Molecular Analysis for Therapy Choice (NCI-MATCH) trial, the largest precision medicine trial of its kind, has achieved a milestone with the release of results from several treatment arms, or substudies, of the trial. The new results offer findings of interest for future cancer research that could ultimately play a role in bringing targeted treatments to patients with certain gene abnormalities, regardless of their cancer type.

Findings from three arms were released at this year's American Society of Clinical Oncology (ASCO) annual meeting in Chicago, adding to findings from one arm released in November 2017 2. The study was co-developed by NCI, part of the National Institutes of Health, and the ECOG-ACRIN Cancer Research Group, part of the NCI-sponsored National Clinical Trials Network (NCTN). ECOG-ACRIN and NCI are coleading the trial.

"The outcomes data being released today from this groundbreaking precision medicine trial are an exciting step for NCI-MATCH," said Lyndsay Harris, M.D., of NCI's Cancer Diagnosis Program and NCI study chair. "These findings represent a large collection of data in populations of patients



who may not have been studied in conventional clinical trials, and they will have important implications for future precision medicine trials."

FDA Approves Foundation Medicine's FoundationOne CDx™, the First and Only Comprehensive Genomic Profiling Test for All Solid Tumors Incorporating Multiple Companion Diagnostics

--Landmark approval advances personalized cancer care as an estimated 1 in 3 patients across five common advanced cancers are expected to match with an FDA-approved therapy--

--The Centers for Medicare and Medicaid Services issued a preliminary National Coverage Determination (NCD) for FoundationOne CDx, improving access to molecular information for personalized healthcare--

CAMBRIDGE, Mass.--(BUSINESS WIRE)-- Foundation Medicine, Inc. (NASDAQ:FMI) today announced that the U.S. Food and Drug Administration (FDA) approved FoundationOne CDx", the company's comprehensive companion diagnostic test for solid tumors. FoundationOne CDx is intended for use by health care professionals to help inform cancer treatment management in accordance with professional guidelines for patients with solid tumors. The first and only FDA-approved test of its kind for all solid tumors, FoundationOne CDx is a diagnostic test that acts as:

This press release features multimedia. View the full release here: http://www.businesswire.com/news/home/20171130006320/en/



Foundation Medicine is headquartered in Cambridge, MA (Photo: Business Wire)

- a comprehensive companion diagnostic to identify patients who may benefit from treatment with specific FDA-approved targeted therapies;
- a comprehensive genomic profiling (CGP) test that includes genomic biomarkers to help inform the use of other targeted oncology therapies, including immunotherapies;
- a tool for physicians that identifies patient opportunities for clinical trial participation; and,
- an FDA-approved platform for companion diagnostic development for biopharma companies developing precision therapeutics.

FoundationOne CDx assesses all classes of genomic alterations in 324 genes known to drive cancer growth, providing potentially actionable information to help guide treatment decisions. It is also indicated as a companion diagnostic for patients with certain types of non-small cell lung cancer (NSCLC), melanoma, colorectal cancer, ovarian cancer or breast cancer to identify those patients who may benefit from treatment with one of 17 on-label targeted therapies, including 12 therapies currently approved as first-line therapy for their respective indications. FoundationOne CDx also reports genomic biomarkers, such as microsatellite instability (MSI) and tumor mutational burden (TMB), that can help inform the use of immunotherapies; genomic alterations in other genes relevant to patient management; and, relevant clinical trial information.

Based on previous CGP testing conducted by Foundation Medicine, it is estimated that approximately 1 in 3 patients across five common advanced cancers are expected to match with an FDA approved therapy.¹

The number of matched on-label therapies indicated on FoundationOne CDx is expected to increase over time as Foundation Medicine and its biopharma partners pursue FDA approval for additional companion diagnostics on the platform. Today, approximately 50% of new cancer drugs in development are projected to have a companion biomarker.²

Practice & Guidelines y

Research & Progress v

Training & Education v

International Programs v

Advocacy & Policy >

ome / Abou

About ASCO Press Center

News Releases

News Releases





CancerLinQ Engages Leading Technology Companies Tempus and Precision HealthAI to Accelerate Data-Driven Insights to Oncologists and the Cancer Care Community



FOR IMMEDIATE RELEASE

December 21, 2017



TEMPUS

Data-driven cancer treatment



Genomic Alterations



Targeted Therapy



Clinical Trials



Immunotherapy Options



Patient Cohort

Patient Cohort aggregates deidentified clinical, genomic, and outcomes data from previously tested patients, allowing you to evaluate treatment regimens for your patients with similar clinical and genomic presentation.

The future includes even more data

- Sequencing of entire exome and entire genome
- Sequencing of individual tumor cells
- Detection of tumor sequence fragments in blood
- Sequencing of multiple areas of a tumor
- Sequencing of metastases and recurrence
- Assembling more integrative analyses across DNA, RNA, protein
- Algorithms to help us untangle the complex molecular changes to find the drugable targets
- (credit Rebecca Crowley Jacobson, VP, UPMC Enterprises)

The Future of Medicine

- Evidence based (data driven)
- Practice based (generation of data)
- Targeted and precise
 - Personalization to individual mutations
 - AI/ML to specific vectors/features
- A Learning Health System
 - "...gets the right care to people when they need it and then captures the results for improvement..." Institute of Medicine/National Academy of Medicine



"We seek the development of a learning health system that is designed to generate and apply the best evidence for the collaborative healthcare choices of each patient and provider; to drive the process of discovery as a natural outgrowth of patient care; and to ensure innovation, quality, safety, and value in health care."



DIGITAL INFRASTRUCTURE FOR THE LEARNING HEALTH SYSTEM

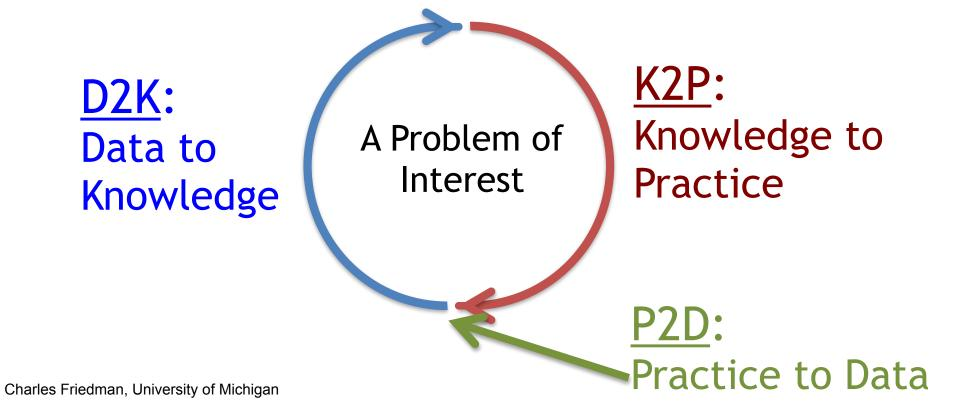
The Foundation for Continuous Improvement in Health and Health Care

Workshop Series Summary



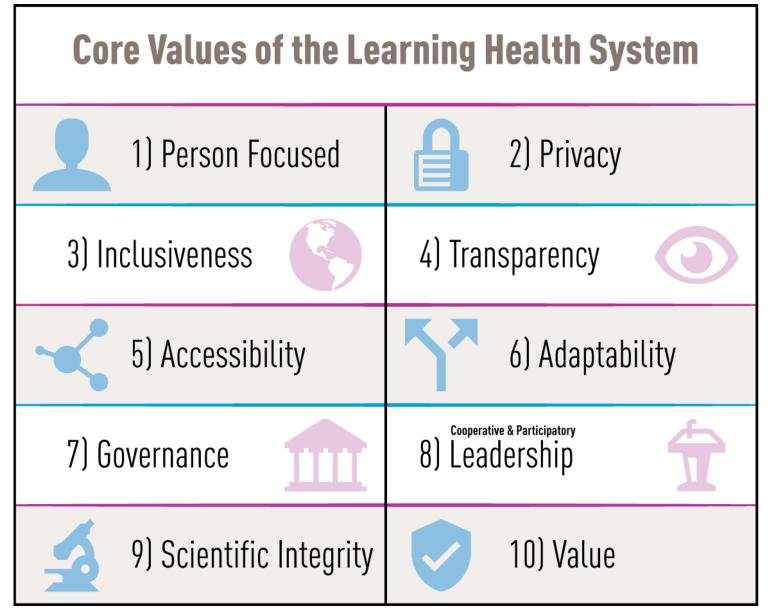
The LHS Links Discovery to Better Health

Better Health = [D2K][K2P][P2D]



Checklist View: Properties of a Health System That Can Learn

- ✓ Every patient's characteristics and experiences are available to learn from
- ✓ Best practice knowledge is immediately available to support decisions
- ✓ Improvement is continuous through ongoing study
- ✓ An infrastructure enables this to happen routinely and with economy of scale
- ✓ All of this is part of the culture



116 Endorsements of the LHS Core Values*

(As of 11/30/2017)



UC San Diego Health **Lewin and Associates LLC**









Ursus Technologies (SDVOSB)



HRBA

Veterans Health Administration Office of Informatics & Analytics

























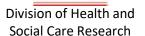




















Genetic Alliance















🙀 Harvard Pilgrim

Health Care



























Kani Consulting Group LLC































































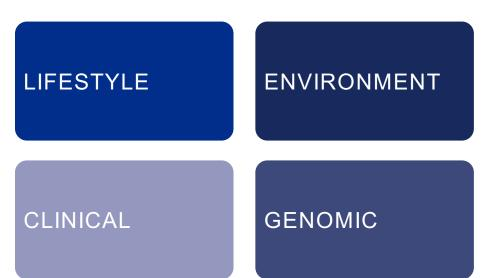




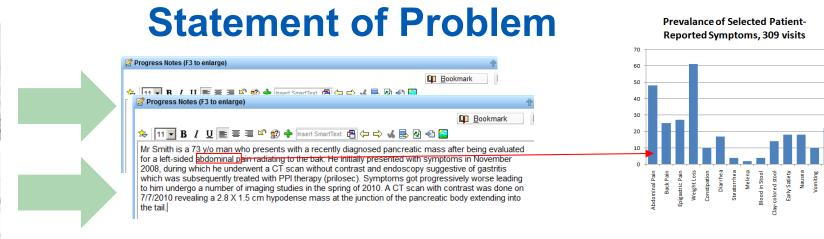


Learning Health Systems **at Scale**: Research Coupled with Impact

- Scalable expansion of data collection and use
- Collaboration over
 - Millions of patients with
 - New outcomes techniques
- Automated feature modeling
- High-performance analysis
 - clinical, cost, sensor (phone),
 - imaging, and omics
- Tight clinical integration
- From theory and experimentation to observation and simulation, toward a learning health system: "...enables discovery [and innovation] as a natural outgrowth of patient care..." NAM (formerly IOM)
- Quality Improvement, Decision Support, Population Health, Cost, Safety, Hardening, Personalization and Commercialization



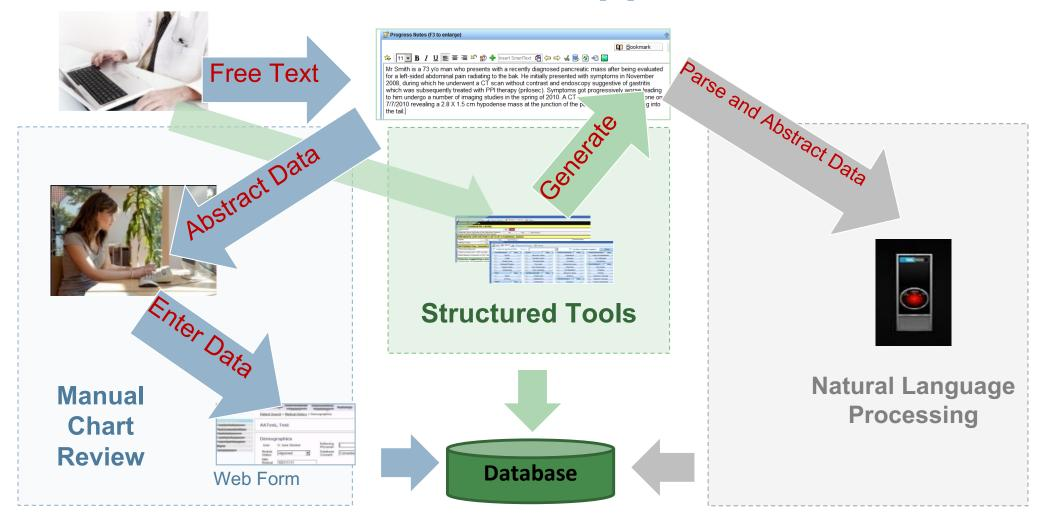
Statement of Problem



- Clinical documentation is a rich source of information on interactions between the health system and individual patients.
- Question: How can we capture this information
 Consistently and Completely for analysis—
 especially the interesting parts of progress notes?
- Answer: Tools Balance Expressivity and Workflow



Three Different Approaches





Research Informatics Office (RIO)

- Mission
 - "to support investigators through innovative collection and use of biomedical data"
- Science-as-a-Service
 - Health Record Research Request (R3)
 - PaTH Network (PCORI CDRN)
 - NMVB, TCRN, Cancer Registry, PGRR
 - UPMC, Enterprises, IPM and PSC relationships
 - Delivery, Help Desk: REDCap, Neptune, ACT, AoU, etc.



R3 Honest Broker Service





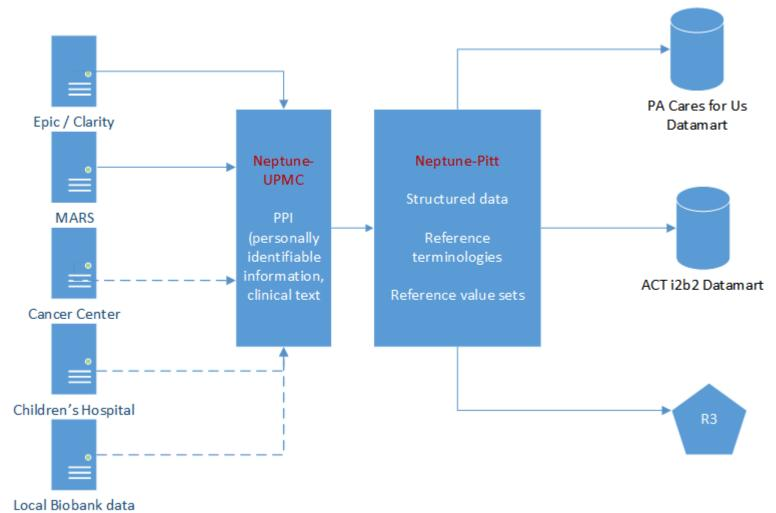














- Architecture
 - Atomic data warehouse
 - Footprint in both UPMC and Pitt
- Data Domains
 - Personally identifiable data (PPI), demographics
 - Encounters: outpatient, ED, inpatient
 - Diagnoses: billing, encounter based, problem list
 - Procedures: billing
 - Medications: orders/prescriptions, dispensing
 - Laboratory tests: orders, results
 - Social history: tobacco, alcohol
 - Vitals, allergies
 - Clinical text
- Terminologies & Value sets
 - Demographics (race, ethnicity, gender)
 - Encounter types
 - Diagnoses: ICD-9, ICD-10
 - Procedures: ICD-9, ICD-10, CPT-4, HCPCS
 - Medications: RxNorm, NDC
 - Laboratory tests: LOINC



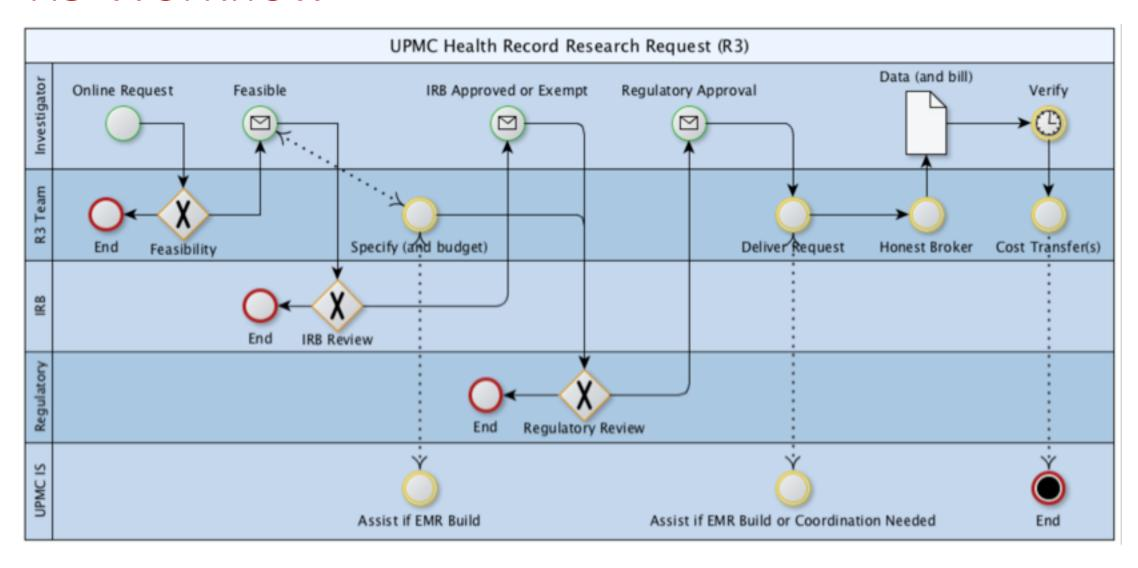
- Period: January 2004 November 2017
- Update frequency: monthly
- Patients: 6.35M
- Diagnoses: 190M
- Procedures: 91M
- Laboratory test results: 973M
- Medication orders: 62M

Health Record Research Request (R3)

- University and UPMC desire to make certain de-identified clinical data available...for research.
- Under CRIO, on behalf of UPMC, certain DBMI staff operate via HIPAA BAA as Honest Broker
- R3 is this service or process of provisioning data through Neptune and of authorizing additional sources



R3 Workflow





At its core, TIES is a natural language processing (NLP) pipeline and clinical document search engine. The software de-identifies, annotates, and indexes your clinical documents, making it easier for your researchers to search for and find the documents and cases. TIES also supports tissue ordering and acquisition and integration with tissue banks and honest brokers. It also works across institutions with separate TIES installations as the TCRN.

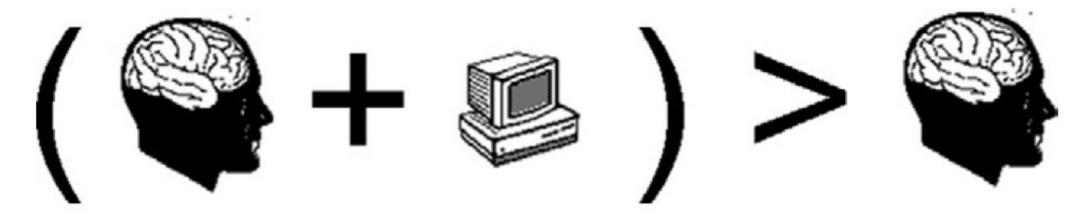


What is the TCRN?

The TIES Cancer Research Network (TCRN) is a federated tissue and data sharing network that enables researchers to identify cases, access data and request tissue/materials from one or more network partners.

Authority, responsibility, effectiveness

- National Algorithm Safety Board Ben Shneiderman
 - Was the "right" data used to train? How does it perform? Can Al's be responsible (who has the liability? the builder, maintainer, implementer?)
- A "Fundamental Theorem" of Biomedical Informatics (Friedman)



What can we expect?

- "Personalized medicine" or "Precision medicine" will play an increasing role in healthcare, particularly in cancer
- Genome sequencing will become increasingly common; integral to patient care
- Correlation of molecular changes to phenotype will be critical for both research, and also for selecting therapy for patients

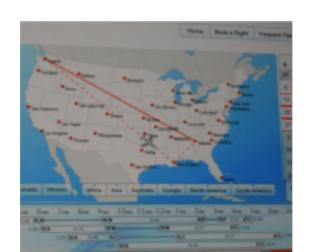
New technology approaches are required for adaption and scale

Important characteristics

We must integrate systems that may not have worked together before
These are human systems, with differing goals, incentives, capabilities
All components are dynamic—change is the norm, not the exception
Processes are evolving rapidly too



We are not building something simple like a bridge or an airline reservation system



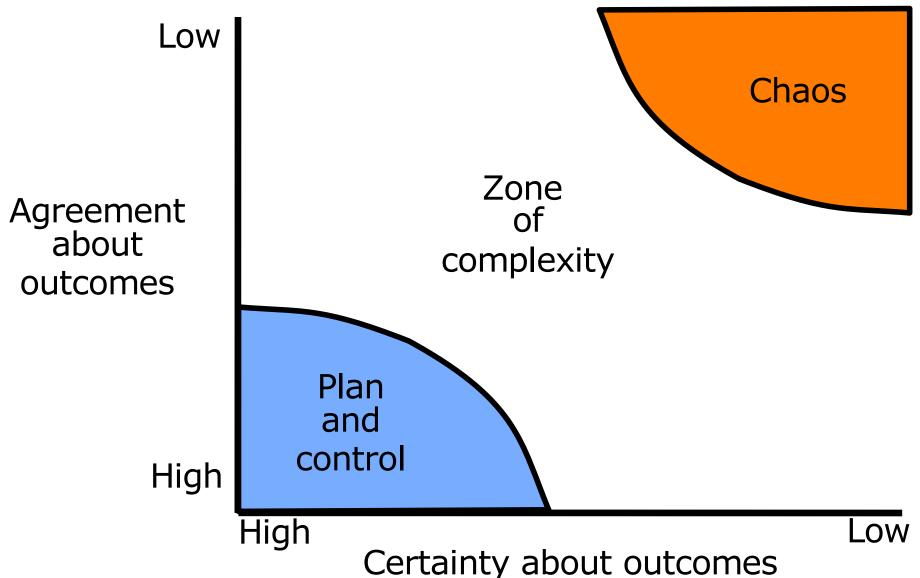
Healthcare is a **complex adaptive system**

A complex adaptive system is a collection of individual agents that have the freedom to act in ways that are not always predictable and whose actions are interconnected such that one agent's actions changes the context for other agents.

Crossing the Quality Chasm, IOM, 2001; pp 312-13

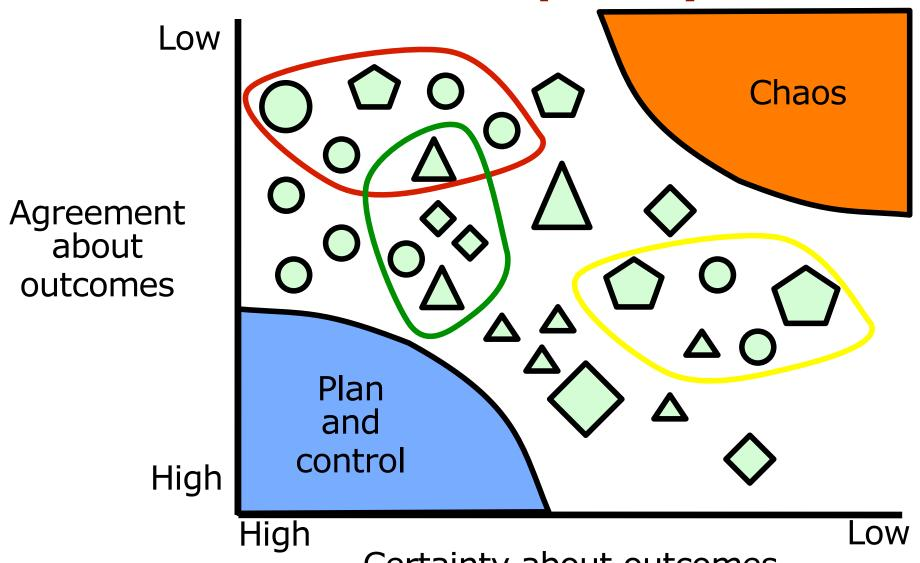
Non-linear and dynamic Agents are independent and intelligent Goals and behaviors often in conflict Self-organization through adaptation and learning No single point(s) of control Hierarchical decomposition has limited value

We need to function in the zone of complexity



Ralph Stacey, Complexity and Creativity in Organizations, 1996

We need to function in the zone of complexity



Certainty about outcomes

Ralph Stacey, Complexity and Creativity in Organizations, 1996

We call these groupings virtual organizations (VOs)

A set of individuals and/or institutions engaged in the controlled sharing of resources in pursuit of a common goal

Healthcare = dynamic, overlapping VOs, linking

Patient – primary care

Sub-specialist – hospital But U.S. health
system is marked by
fragmented and
inefficient VOs with
insufficient
mechanisms for
controlled sharing

Dotter J. Kesselman C. Tuecke S. The anatomy of the grid: Enabling scalable virtual organizations. Int J High Perform Comput Appl. 2001;15(3):200–222.

Service Oriented Science

 New information architectures enable new approaches to publishing and accessing valuable data and programs. So-called service-oriented architectures define standard interfaces and protocols that allow developers to encapsulate information tools as services that clients can access without knowledge of, or control over, their internal workings. Thus, tools formerly accessible only to the specialist can be made available to all; previously manual data-processing and analysis tasks can be automated by having services access services. Such service-oriented approaches to science are already being applied successfully, in some cases at substantial scales, but much more effort is required before these approaches are applied routinely across many disciplines. Grid technologies can accelerate the development and adoption of service-oriented science by enabling a separation of concerns between discipline-specific content and domainindependent software and hardware infrastructure.

We need hosted federation of services

- Attribute-based authorization.
- Distributed identity management.
- End-to-end security.
- Data naming, linking, movement, and integration.
- Flexible, but enforceable policy/sociability.
- Extensibility.
- Redundancy.
- Robust in multiple industries/stability.
- Without central ownership/manageability.

Globus as solution

- Solves issue with third party access to private data
- Complement to other software/systems
- Easy to streamline and scale
- Useful for teams with distributed resources and agents
- Distribution of big data



Many variants possible

- Manage access to data at multiple locations
- Manage access to data on cloud
- Upload data for analysis
- Data download from scientific instruments
- Data publication
- Transfer data to computer for analysis

Sanger Imputation Service Beta Hom

Sanger Imputation Service

This is a free genotype **imputation** and **phasing** service provided by the Wellcome Trust Sanger Institute. You can upload GWAS data in VCF or 23andMe format and receive imputed and phased genomes back. Click here to learn more and follow us on Twitter.

Before you start

Be sure to read through the instructions.

You will need to set up a free account with Globus and have Globus Connect running at your institute or on your computer to transfer files to and from the service.

Ready to start?

If you are ready to upload your data, please fill in the details below to register an imputation and/or phasing job. If you need more information, see the about page.

Organisation	
Email address	
Vhat is this 🕜	
Globus user identity	

News

¥ @sangerimpute

30/1/2017

Support for chromosome X has been added to all pipelines. PBWT has been updated to increase imputation accuracy of dosages and fix some bugs. See ChangeLog.

About Instructions ▼ Resources Status

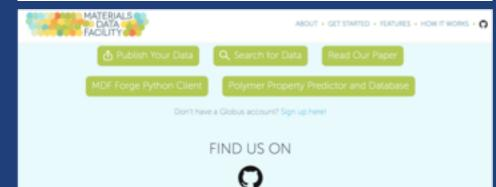
31/10/2016

New African Genome Resources panel with 9,912 haplotypes (6,230 African) is now available.

11/04/2016

Thanks to EAGLE2, we can now return phased data. The HRC panel has been updated to r1.1 to fix a known issue. See ChangeLog for more details.

See older news...



FEATURES



Publication of large datasets

OF offers researchers access to tabytes (PB) of reliable and high efformance data storage via NOS



Customizable metadata descriptions

DF collection owners can define and se their own materials-specific metad



Flexible access contro

Published datasets may be private, share with a particular group of users, or share publicly



A key message: Outsource all that you can

- Outsource responsibility for determining user identities
- Outsource control over who can access different data and services within the portal
- Outsource responsibility for managing data uploads and downloads between various locations and storage systems
- Leverage <u>standard web user interfaces</u> for common user actions



Future: Data, Algorithms, Intelligence, oh my!

- All data is attributed (may be private, but not anonymous).
- Algorithms (machine "partners") have responsible humans behind them.
- Intelligence is manifest as complex adaptive socio-technical learning collectives including machine "partners".
- BIG QUESTIONS:
- In the Future: will we want to know we're interacting with an AI (we seem to want to now, but we also want efficiency...)?
- In the Future: will we value or even tolerate anonymity (e.g. blockchain)?