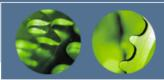
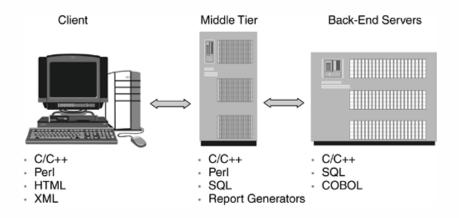


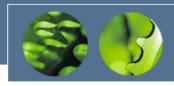
## Java Technology

- Has been established as important for enterprise applications
  - To ease platform independent application development
    - Java Servlets, JavaServer Pages (JSP), Enterprise JavaBeans(EJB)
  - To provide security for e-business
    - J2EE builds on J2SE
      - Introduced fined-grained, policy-based security model that is customizable and configurable




## Traditional Middletier Enterprise Environment





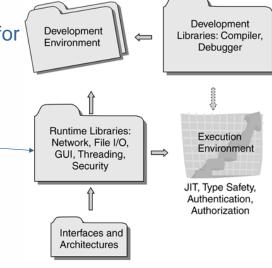
#### **Java 2 Platform**


- Programming language and runtime environment
  - In each tier
  - On multiple OSs
  - Libraries (WWW, Apache) such as for XML
- Additional frameworks are needed
  - To provide structure and design patterns that
    - Enable creating and deploying enterprise scalable applications.
- J2EE integrates Enterprise technologies
  - Interpreted through Java API
  - Distributed transaction support
  - Asynchronous messaging, and email
  - Portable Security technologies: Authentication, authorization, message integrity, and confidentiality
    - Enables interoperable security across the enterprise



#### Java Language Environment

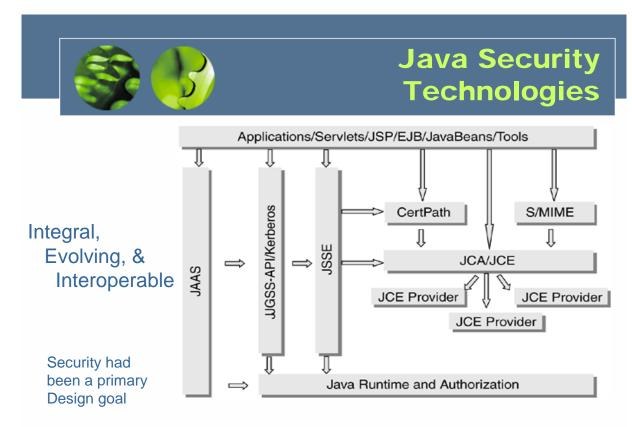
- Java 2 SDK contain
  - Tools and library code for compilation and testing Java programs
- Libraries include
  - integrated support for various features
  - E.g., opening "socket" also includes defining proper authorization requirements
- Type-safety



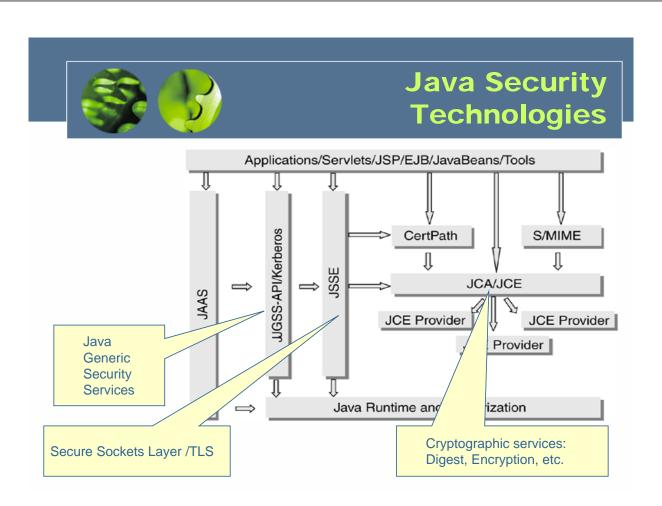



#### Java Language Environment

- Execution Environment and Runtime
  - Mixed use of compiler and interpreter
  - Process compiled classes at execution time: JIT compilation
  - Provides security mechanisms
    - Type safety verification using dynamic type safety
      - E.g., array-bounds, type casting
    - When loaded into the JRE,
      - the code location is recorded,
      - If digitally signed, it is verified» For authorization
- Implemented as
  Java.Security.CodeSource
- J2SE V1.4 also contains integrated authentication and authorization: JAAS Framework
- Interface or APIs
  - Allows interaction with architected subsystems where vendors provide services in a vendor netral manner
  - Allows interaction with external world
    - JDBC, JMS, JCA, JCE, JAAS etc.



From Early days: Type Safety and Sandbox



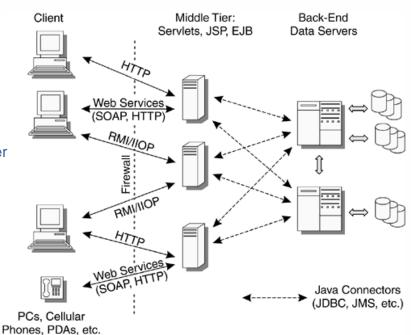


#### Three tier model

Generalized into *N*-tier model

Java technology can be used in some tier and interfaced with other existing technology

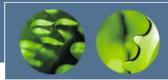
 Java Connector Architecture (JCA)





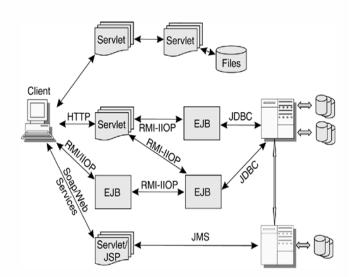
#### **Middle Tier**

- CGI original model for web servers
  - Did not scale well
    - Simple HTTP servers did not support multithreading
  - Lacked security
    - · Buffer overflows, parameter validation issues, code injection, etc. were easier
- Java Servlet Programming model
  - Simplified server-side programming
  - Portable, and can use JCA to interface with others
  - Security services are part of the servlet architecture
- Enterprise Java Beans
  - High throughput, scalability, and multiuser secure distributed transaction processing
    - Have constraints
      - Single threaded and may not read from file system
      - Need to use connectors to do I/O operations
    - Deployment descriptor (like in Servlets and JSP)
      - Include security requirements



# Complex Application using J2EE

- Various protocols mediate communication between the client and server
  - HTTP.
  - Simple Object Access Protocol (SOAP)
  - Remote Method Invocation (RMI) over the Internet Inter-Object Request Broker (RMI-IIOP)
- Separation of components and their mediation by a container allows
  - Declarative policies



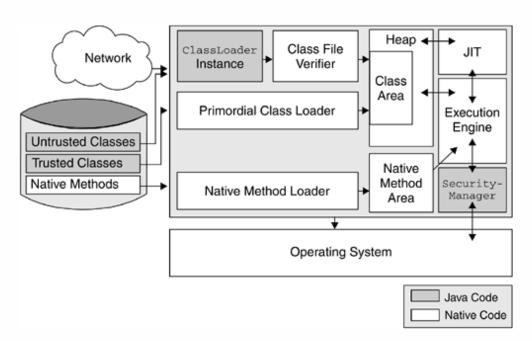


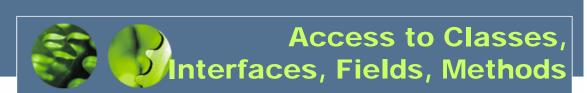
## **J2SE Security**

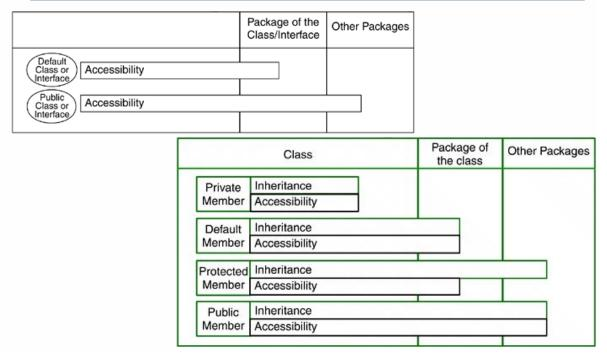
- Three legs of java security
  - Class loaders
    - Determine how and when to load code
    - Ensures that system-component within RE are not replaced with untrusted code
  - Class file verifier
    - · Ensures proper formatting of nonsystem code
      - type safety requirements
      - Stacks cannot overflow/underflow
  - Security Manager
    - Enforces runtime access control restrictions on attempts to perform file and network I/O
    - · Create a new class loader
    - Manipulate threads
    - Start processes
    - Terminate JVM
      - E.g., implements Java sandbox function

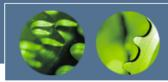


## **JVM** components



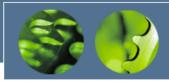






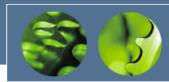
### Class Loader

- Loading classes from a specific location
- Multiple class loaders may be active
- Set of classes loaded by a class loader is the class loader's name space
- Security responsibilities
  - Name space separation
    - Avoid name clash problems
  - Package boundary protection
    - Can refuse to load untrusted classes into the core java packages, which contain the trusted system classes
  - Access-right assignment
    - Set of authorizations for each loaded class uses security policy database
  - Search order enforcement
    - Establishes search order that prevents trusted classes from being replaced by classes from less trusted sources



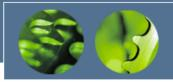
## Sources of code - most trusted to least

- Core classes shipped with JVM system classes
  - E.g., java.lang, java.io, java.net
  - No restriction; no integrity verification
- Installed JVM extensions
  - E.g., Cryptographic service providers, XML parsers
- Classes from local file system
  - through CLASSPATH
- Classes from remote
  - Remote web servers



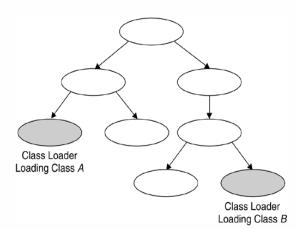
#### **Class loader**

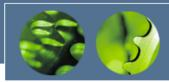
- Must guarantee
  - Protection of trusted classes
    - When name classes occur, trusted local classes are loaded in preference to untrusted ones
  - Protection against name collision
    - Two classes with same name from different URLs
  - Protection of trusted packages
    - Otherwise, it could expose classes in trusted packages
  - Name-space isolation
    - Loading mechanism must ensure separate name-spaces for different class loaders
      - Classes from different name-spaces cannot interfere each other
    - Java class loaders are organized in a tree structure



#### **Class loader**

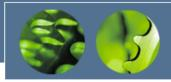
- A cannot directly
  - instantiate B,
  - invoke static methods on B or
  - instance methods on objects of type B
- Many class loaders may be active at any given time





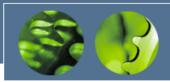
#### Loading classes from Trusted Sources

- Primordial class loader
  - Built in JVM; also known as internal, or null, or default class loader
  - Loads trusted classes of java runtime
  - Loaded classes are not subject to verification
  - Not subjected to security policy restriction
    - These are located using boot class path (in Java 2)



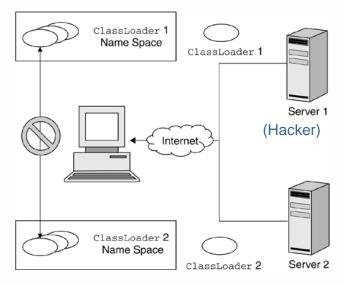
## Loading classes from untrusted Sources

- Sources include
  - Application classes, extension classes and remote network locations
- Application class loader
  - Users classes; not trusted; not by primordial
  - URLClassLoader an implementation of the java.lang.ClassLoader
  - Application class path from CLASSPATH
  - Uses URLs to locate and load user classes
  - Associate permissions based on security configuration
- Extension classes
  - Trust level is between Application and fully trusted system classes
  - Typically granted all permissions
  - Added to extension class path should be allowed to trusted users only

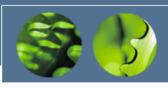


## Loading classes from untrusted Sources

- Classes from Remote Network – least trusted
  - A class loader is created for each set of URLs
  - Classes from different URLs may result in multiple ClassLoaders being created to maintain separate name spaces
  - Safety and integrity verification checks
  - Run confined in sandbox

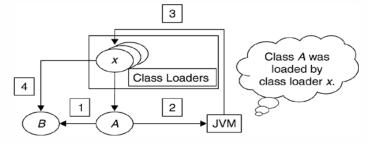


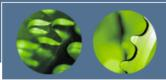
(Bank)



#### **Enforcing order - Design**

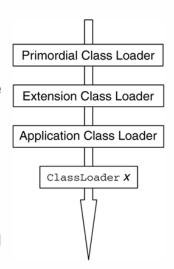
- Class A is loaded by x
- A references B; hence class loader needs to load B
  - If A was primordial, getClassLoader() = null
- If B already loaded
  - Checks A has permissions (x interacts with SecurityManager)
  - Returns reference to object
- Else loader checks with SecurityManager to see if A can create B
  - If yes, checks the boot class path first -> extension class path -> application class path -> network URL in that order
  - If found in other than boot class path, verification is done

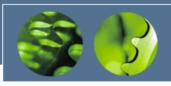




### Delegation hierarchy - Implementation

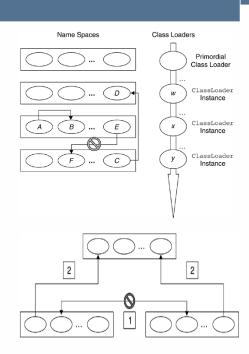
- Primordial class loader
  - In general is not a java class
  - is generated at JVM startup (not loaded)
- Every ClassLoader class needs to be loaded
  - When a program instantiates a ClassLoader, the program's class loader becomes the ClassLoader's parent
    - E.g., extention class loader is created at JVM start-up by one of the JVM's system programs, whose class loader is the primordial class loader – hence primordial class loader is parent
  - Forms parent/child relationships

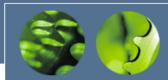




### Referencing classes

- The delegation model guarantees
  - A more trusted class cannot be replaced by the less trusted
  - A and its instance can call B and its instances if both were loaded by the same class loader
  - C and its instance can call D and its instances if D's class loader is an ancestor of C's loader
  - E and its instance cannot call F and its instances E's class loader is an ancestor of C's loader
  - Classes in name space, created by different class loaders cannot reference each other
    - · Prevents cross visibility
    - How can such classes exchange information?





#### **Class Verifier**

- At this point following is guaranteed
  - Class file loaded
    - Cannot supplant core classes
    - · Cannot Inveigle into trusted packages
    - · Cannot interfere with safe packages already loaded
  - However the class file itself may be unsafe
- Key sources of unsafe byte code
  - Malicious java compiler
    - byte code may itself be from non-Java programs
  - Class editors, decompilers, disaasemlers

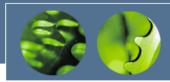


Can be easily edited by hex class editor



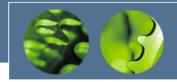
### ByteCode Example

```
0: CA FE BA BE 00 00 00 2E 00 ID 0A 00 06 00 0F 09 Eb9<.....
                      10: 00 10 00 11 08 00 12 0A 00 13 00 14 07 00 15 07 .......
                      20: 00 16 01 00 06 3C 69 6E 69 74 3E 01 00 03 28 29
                      30: 56 01 00 04 43 6F 64 65 01 00 0F 4C 69 6E 65 4E V...Code...LineH
                      40: 75 6D 62 65 72 54 61 62 6C 65 01 00 04 6D 61 69 umberTable...mai
                      50: 6E 01 00 16 28 5B 4C 6A 61 76 61 2F 6C 61 6E 67 n...([Ljava/lang
                      60: 2F 53 74 72 69 6E 67 3B 29 56 01 00 0A 53 6F 75 /String;)V...Sou
                      70: 72 63 65 46 69 6C 65 01 00 0F 48 65 6C 6C 6F 57 rceFile...HelloW
                      80: 6F 72 6C 64 2E 6A 61 76 61 0C 00 07 00 08 07 00 orld.Java......
                                                    48 65 6C 6C 6F 20 57 ......Hello W
                      90: 17 OC 00 18 00 19 01 00 0B
                                                    1B 00 1C 01 00 0A 48 orld......H
class HelloWorld
                                                    01 00 10 6A 61 76 61 elloWorld...Java
{ public static void main(String args[])
                                                    65 63 74 01 00 10 6A /lang/Object...j
         { System.out.println("Hello World");
                                                    53 79 73 74 65 6D 01 ava/lang/System.
                                                    6A 61 76 61 2F 69 6F ..out...Ljava/io
                                                    65 61 6D 3B 01 00 13 /PrintStream;..
                                                     72 69 6E 74 53 74 72 java/io/PrintStr
                      110: 65 61 6D 01 00 07 70 72 69 6E 74 6C 6E 01 00 15 eam...println...
                      120: 28 4C 6A 61 76 61 2F 6C 61 6E 67 2F 53 74 72 69 (Ljava/lang/Stri
                      130: 6E 67 3B 29 56 00 20 00 05 00 06 00 00 00 00 ng;)V. ....
                      140: 02 00 00 00 07 00 08 00 01 00 09 00 00 00 1D 00 ..
                      150: 01 00 01 00 00 00 05 2A B7 00 01 B1 00 00 00 01 ......
                      160: 00 0A 00 00 00 06 00 01 00 00 01 00 09 00 0B ......
                      170: 00 0C 00 01 00 09 00 00 00 25 00 02 00 01 00 00 .....%...
                      180: 00 09 B2 00 02 12 03 B6 00 04 B1 00 00 00 01 00 ..².....¶..±....
                      190: 0A 00 00 00 0A 00 02 00 00 00 05 00 08 00 06 00 ......
                      1A0: 01 00 0D 00 00 00 02 00 0E .....
```



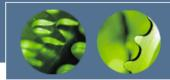
## **Class Verifier**

- Bytecode can be easily modified to change the behavior of the class using such hex editors
- Decompilers can recreate source code
  - It can then be modified to create malicious byte code using a custom compiler
  - Disassembler generates pseudo assembly code, which can be modified and reassembled back to corrupted java code
- Class editors, decompilers and dissemblers can also be used to perpetrate privacy and intellectual property attacks
  - Valuable algorithm can be broken
  - Security mechanism can be revealed and bypassed
  - Hard-coded confidential information (keys, password) can be extracted



## **Class Verifier**

- A break in release-to-release compatibility can cause a class to be unsafe
  - A member that was accessible is not available
  - A member has changed from static to instance
  - New version has different return, number and type parameters
- All these need to be checked by Class Verifier!




## **Duties of Class File Verifier**

- Some possible compromise to the integrity of JVM as follows
  - Forge illegal pointers
    - Class confusion attack: obtain reference to an object of one type and use it as another type
  - Contain illegal bytecode instructions
  - Contain illegal parameters for bytecode instructions
  - Overflow or underflow the program stack
    - Underflow attempting to pop more values than it pushed
    - Overflow placing values on it that it did not remove
  - Perform illegal casting operation -
  - Attempt to access classes, fields or methods illegally

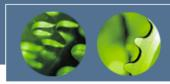
Check the size of stack before and after each call

Tag each object with type



#### **Class Verifier**

- Four passes based on Sun JVM
  - Over the newly loaded class
  - Any pass fails the class is rejected
  - First three before the execution and the last during the execution
- Pass 1: File-integrity check
  - Checks for a signature
    - The first four bytes is magic number 0xCAFEBABE
  - Check that the class itself is neither too long nor too short – otherwise throws exceptions
  - Constant pool contains only valid entries



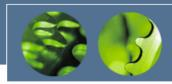
## **Class Verifier**

- Pass 2: Class-integrity check ensures
  - Class has a superclass unless it is Object
  - Superclass is not a final class
  - Class does not override a final method in its superclass
  - Constant pool entries are well formed
  - All the method and field references have legal names and signatures



## Class Verifier

- Pass 3: bytecode-integrity check the bytecode verifier runs
  - Checks how the code will behave at runtime
    - Dataflow analysis, static type checking
- Bytecode verifer is responsible for ensuring
  - Bytecodes have correct operands and their types
  - Data types are not accessed illegally
  - Stack is not overflowed/underflowed
  - Method calls have appropriate parameters
- The result indicates a class file in one category
  - Runtime behavior is demonstrably safe (accept)
  - Runtime behavior is demonstrably unsafe (reject)
  - Runtime behavior is neither demonstrably safe nor demonstrably unsafe
    - Cannot be completely eliminated
    - Means bytecode verifier is not enough to prevent runtime errors some runtime checking is required



## **Class Verifier**

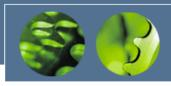
- Pass 4: Runtime-integrity check
  - Bytecode verification cannot confirm certain behavior

```
ClassB b = new ClassB();
ClassA a = b.methodReturningClassA();
```




```
ClassB b = new ClassB();
ClassA a = b.methodReturningClassC();
```

Class files are loaded only when a method call is executed or a field in an object of that class is modified



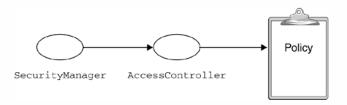
## **Security Manager**


- Java environment attacks can be
  - System modification
    - A program gets read/write access
  - Privacy invasion
    - Read access to restricted information
  - Denial of service
    - Program uses up system resources without being invited
  - Impersonation
    - Masquerades as a real user of the system
- Security manager enforces restriction against first two attacks and to some extend to last



## **Security Manager**

- SecurityManager concrete class
  - Implementation supports policy driven security model
  - Resource-level, access control facility
  - checkPermission(Permission object)






## **Security Manager**

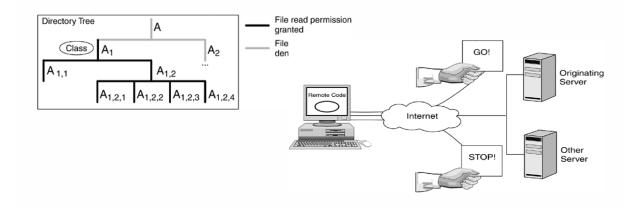
 Resources protected by default SecurityManager


| Areas of Control                      | Method Names                 | Permission Types Passed to<br>checkPermission() |
|---------------------------------------|------------------------------|---|
| P P P P P P P P P P P P P P P P P P P | checkAccept()                | SocketPermission                                |
|                                       | checkConnect()               | SocketPermission                                |
|                                       | checkListen()                | SocketPermission                                |
|                                       | checkMulticast()             | SocketPermission                                |
|                                       | checkSetFactory()            | RuntimePermission                               |
| Thread                                | checkAccess()                | RuntimePermission                               |
| File System  Operating System         | checkDelete()                | FilePermission                                  |
|                                       | checkRead()                  | RuntimePermission, FilePermission               |
|                                       | checkWrite()                 | RuntimePermission, FilePermission               |
|                                       | checkExec()                  | FilePermission                                  |
|                                       | checkPrintJobAccess()        | RuntimePermission                               |
|                                       | checkSystemClipboardAccess() | AWTPermission                                   |
|                                       | checkLink()                  | RuntimePermission                               |
|                                       | checkTopLevelWindow()        | AWTPermission                                   |
| JVM                                   | checkExit()                  | RuntimePermission                               |
|                                       | checkPropertyAccess()        | PropertyPermission                              |
|                                       | checkPropertiesAccess()      | PropertyPermission                              |
|                                       | checkAwtEventQueueAccess()   | AWTPermission                                   |
|                                       | checkCreateClassLoader()     | RuntimePermission                               |
| TO                                    | checkPackageAccess()         | RuntimePermission                               |
|                                       | checkPackageDefinition()     | RuntimePermission                               |
| Packages and Classes                  | checkMemberAccess()          | RuntimePermission                               |
| Security                              | checkSecurityAccess()        | SecurityPermission                              |



## **Security Manager**

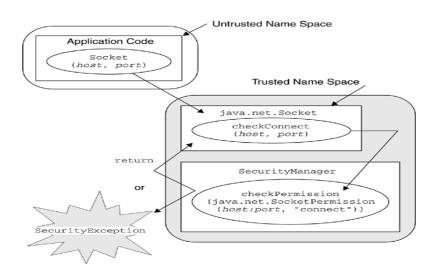
- SM Automatically grants
  - a class file java.io.FilePermission necessary to read to all files in its directory and subdirectory
  - Java.net.SocketPermission that allows remote code to connect to, accept, and resolve local host and the host the code is loaded from






## Security Manager Operation

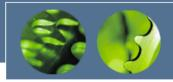
 Once installed, a SecurityManager is active only on request – it does not check anything unless one of its check methods is called by other system functions






### Types of attacks

- Some of the security holes in previous java releases
  - Infiltrating local classes
    - JVM implementation bug: allowed an applet to load a class from any directory on the browser system
      - OS should be configured to restrict writing access to the directories pointed to by the boot class path
      - Extension framework are by default granted full access to the system resources – only trusted users should be allowed to add extensions to the runtime environment




## Types of attacks

- Type confusion
  - Id an attacker can create an object reference that is not of the type it claims to be, there is possibility of breaking down protection. JVM flaws
    - JVM access checking that allowed a method or an object defined as private in one class to be accessed by another class as public
    - JVM bug that failed to distinguish between two classes with the same name but loaded by different class loaders
- Network lookpholes
  - Failure to check the source IP address rigorously
    - This was exploited by abusing the DNS to fool SM in allowing the remote program to connect to a host that would normally have been invisible to the server



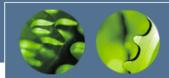
## Types of attacks

- JavaScript backdoors
  - Exploit allowed script to persist after the web page has been exited
- Malicious code: Balancing Permission
  - Cycle stealing
  - Impersonation



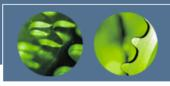
## Interdependence of three legs

- Although have unique functions, they are inderdependent
  - Class-loading mechanism relies on SM to prevent trusted code from loading its own class loader
  - SM relies on class-loading mechanism to keep untrusted classes and local classes separate name spaces and to prevent the local trusted classes from being overwritten
  - Both the SM and CL system rely on class file verifier to make sure that class confusion is avoided and that class protection directives are honored.
- If an attacker can breach one of the defenses the security of the whole system can be compromised



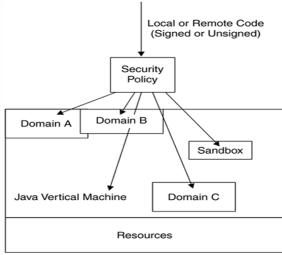
## Java 2 Permission Model

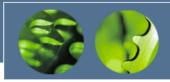
- In Java 2 platform
  - Implementation of fine-grained access control model
    - Ability to grant specific permissions to a particular piece of code about accessing specific resources
      - Based on the signers of the code, and
      - The URL location from which code was loaded
  - System admin can specify permission on a case-by-case basis
    - the policy database is by default implemented as a flat file, called *policy profile*
    - In multiuse system, a default system policy data bases can be defined, and each user can have a separate policy database
    - Additionally in an intranet, network admin can define a corporatewide policy database and install it on a policy server for all the Java systems in the network to download and use
      - At runtime, (corporatewide policy database + system policy database + user-defined policy database) gives the current security policy in effect



## Java 2 Access control mechanism

 Predetermined security policy of the java system dictates the Java security domains within which a specific piece of code can reside





# Lexical scoping of privilege modifications

 A piece of code can be defined as privileged

Trusted code called opens socket connection and logs to a file all the times it has been accessed

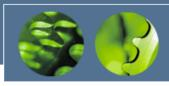
Caller should have java.net.SocketPermission but not necessary to have java.io.FilePermission

```
Untrusted Application Code

J2EE Container Trusted Library Code

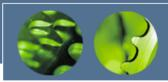
log()

File System
```



#### **Java 2 Security Tools**

- jar utility
  - Aggregates and compresses collections of java programs and related resopurces
  - Only JAR files can be signed
- keytool utility
  - Creates key pairs; imports/exports X.509 certificates; manages keystore
  - Keystore protected database containing keys/certificates
- jarsigner utility
  - To sign JAR files and to verify signatures of JAR files
- Policytool
  - To create and modify policy configuration files



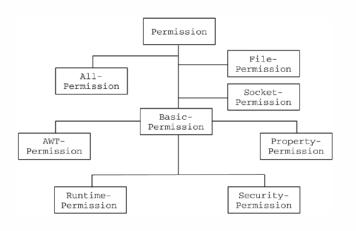
#### Java Authentication and Authorization Service

- Basic java security model
  - Grants permissions based on code signers and URL locations
    - Insufficient in enterprise environment as concept of user running the code is not captured
- JAAS complemented basic model by taking into account users running the code



#### **Java Permissions**


- java.security package contains abstract Permission class
  - Subclasses define specific permission



Permissions API inheritance tree

Specific permission class generally in packages in which they are most likely to be used, e.g., FilePermission in java in

FilePermission in java.io package SocketPermission in java.net package



#### **Java Permissions**

- Permission may have
  - A target and optional actions (access mode)
  - E.g., both target and action included
    - java.io.FilePermission "C:\AUTOEXEC.BAT", "read, write, execute"
  - E.g., target only
    - java.io.RuntimePermission "exitVM"
  - E.g., no target
    - java.security.AllPermission full access to all system resources

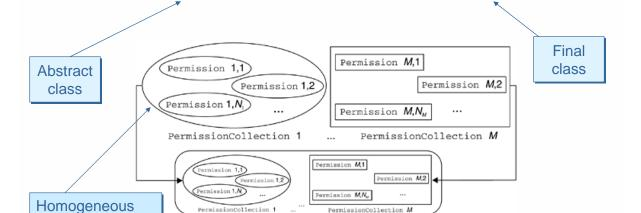


#### **Java Permissions**

Classes

permission; e.g.,


file permissions



Permissions Object

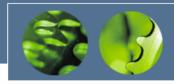
Group of heterogeneous permission objects

- PermissionCollections and Permissions




#### **Permission class**

- implies() method abstract method that returns true
  - a implies b means
    - Granting an application permission a autmatically grants it permission b also.
    - E.g.,
      - Giving AllPermisions implies granting rest of the permissions
      - java.io.FilePermission "/tmp/\*", "read" implies java.io.FilePermission "/tmp/readme.txt", 'read"



#### **AllPermissions**


- Care should be taken when granting ALLPermissions and any of the following Permissions
  - Permission to define the systems SecurityManager; E.g.,
    - RuntimePermissions "createSecurityManager" and RuntimePermissions "setSecurityManager"
  - Permission to create a class loader
    - Delegation hierarchy may not be respected
  - Permission to create native code
    - Native code runs on OS and hence bypasses hava security restrictions
  - Permission to set the system's security policy



### **Java Security Policy**

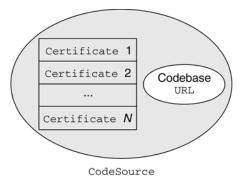
- Policy can be configured declarative
  - Can also be easily changed
  - java.security.policy can be subclassed to develo custumized policy implementation (e.g., encrypted file instead of flat files)

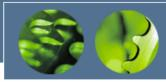
```
grant [signedBy signers][, codeBase URL] {
permission Perm_class [target][, action][, signedBy signers];
[permission ...]
        //GRANT Entry syntax
grant signedBy "bob, alice" codeBase "http://www.ibm.com"
                                                                 Keystore used by JVM
permission java.io.FilePermission "C:\AUTOEXEC.BAT", "read";
                                                                 should have certificates of
permission java.lang.RuntimePermission "setSecurityManager";
                                                                 bob AND alice. To do OR,
};// GRANT entery
                                                                 duplicate the grant
                                                                 statement
  grant signedBy "signer1, signer2"
                                                                AND
                                                                      signer2
            grant signedBy "signer1"
                                                                 OR
                                                      signer1
                                                                      signer2
            grant signedBy "signer2"
```



## Multiple policy files Code source

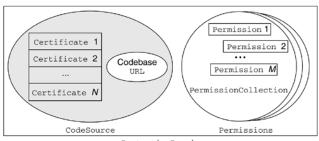
- Can be combined at runtime to form single policy object
  - No risk of conflict as only positive permissions
  - By default program is denied any access
- CodeSource
  - Codebase is the URL location that the code is coming
  - If two classes have the same codebase and are signed by the same signers – they have the same CodeSource



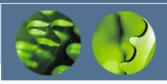


#### **Protection domain**

- When a class is loaded into JVM
  - CodeSource of that class is mapped to the Permissions granted to it by the current policies
  - Class loader stores CodeSource and Permissions object into a ProtectionDomain object
    - That is -> Based on the class's CodeSource the ClassLoader builds the ProtectionDomain for each class




ProtectionDomain



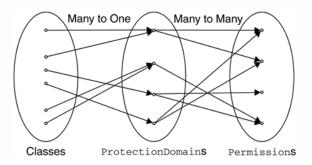
## System and Application domains

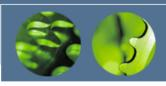
- System classes are fully treated
  - ProtectionDomain (system domain) is prebuilt that grants AllPermissions (also known as null protection domain)
- Application domain
  - Non system classes
  - Zero or more application domains
    - As many application domains as there are nonsystem CodeSource



#### Relationships

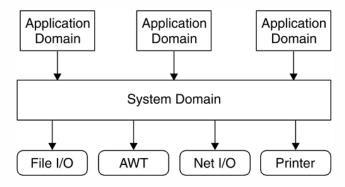
- All the classes with the same CodeSource belong to the same ProtectionDomain
- Each class belongs to one and only one ProtectionDomain
- Classes that have the same Permissions but are different from CodeSources belocng to different ProtectionDomains

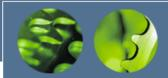




#### Basic Java 2 Access Control Model

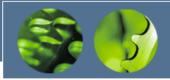
- SecurityManager.checkPermission() is called to allow access to resources
  - It is an interface
  - Actually relies on AccessController.checkPermission() to verify the permission has been granted



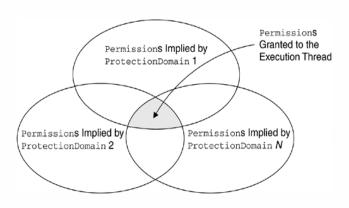


## **Basic Java 2 Access Control Model**

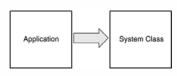
- Thread of execution
  - may occur
    - Competely within a single Protection domain (e.g., the system domain), or
    - May involve one or more application domains and also the system domain
  - Contains a number of stack frames one for each method invocation
    - Each stack frame is mapped to mapped to the class in which the mehod is declared
- AccessController.checkPermission()
  - Walks through each thread's stack frames, getting the protection domain for each class on the thread's stack
  - As each ProtectionDomain is located, the implies() method is invoked to check if Permission is implied by the ProtectionDomain
    - · Repeats until the end of the stack is reached
    - If all the classes in the frame have the Permission to perform the operation the check is positive
    - IF even one ProtectionDomain fails to imply the permission it is negative



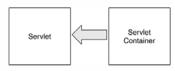
## **Basic Java 2 Access Control Model**



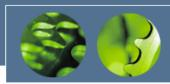
#### Examples



Less privileged to more privileged



More privileged to less privileged



## **Privileged Code**

- Intersection of permission of the ProtectionDomain can be a limitation
  - Controlled solution
    - Wrap the needed code into
      - AccessController.doPrivileged() to see whether Permission being checked is implied
        - » The search stops at the stack that implies

